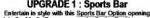
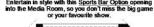
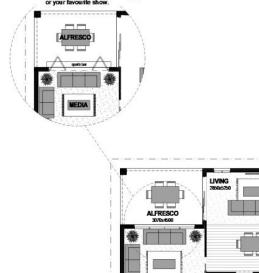


KAKAPŌ 200







UPGRADE 2 : Butlers Pantry grade to a Butler's Pantry where you will ha onal bench space and can hide away all you





Floor Area

Porch	1.6m ²
Garage	35.71m ²
Alfresco	13.82m ²
Living	148.57m ²
TOTAL	(21.5 egs) 100.70m ²

Width	11.06m
Length	19.41m
Typical Frontage	14.06m+

Dimensions shown are for Classic Façade.







